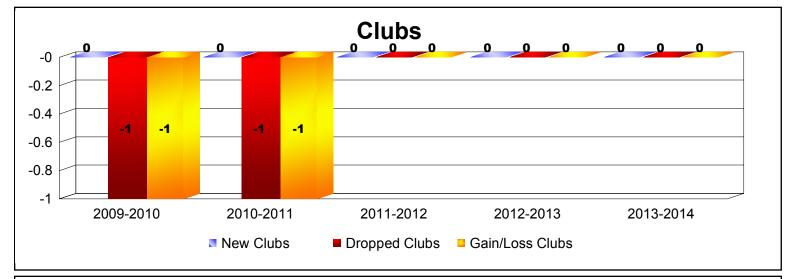
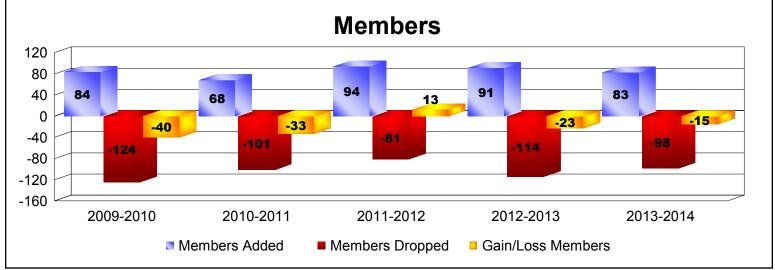
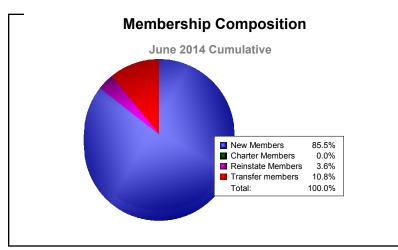
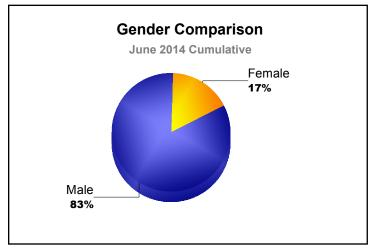
District 101SM As of June 2014 Cumulative

Year	New Clubs	Dropped Clubs	Gain/ Loss Clubs	New Members	Charter Members	Reinstate Members	Transfer Members	Total Member Added	Total Members Dropped	Gain/ Loss Members
2009-2010	0	-1	-1	76	0	1	7	84	-124	-40
2010-2011	0	-1	-1	66	0	0	2	68	-101	-33
2011-2012	0	0	0	90	0	2	2	94	-81	13
2012-2013	0	0	0	82	0	2	7	91	-114	-23
2013-2014	0	0	0	71	0	3	9	83	-98	-15
Average	0	0	0	77	0	2	5	84	-104	-20









MBR0065 Page 1 of 1 9/2/2014 12:29:22PM